

Private: Kynurenine/Tryptophan ratio **ELISA** pack Research FORMER

Ref: ISE-2227R-F

type

The Kynurenine/Tryptophan ratio ELISA pack enables quantitative measurements of tryptophan catabolism along the kynurenine pathway in a large number of samples. Intended for research use only, the two kits included in the pack are ready to use. Highly sensitive, with a minimum sample volume of 20µl, they permit the performance of

longitudinal studies in mice. Sample Plasma, Serum, Cell culture supernatant, (Urine)

Kit capacity 2 x 96 tests

Sensitivity LoD KYN: < 47.5ng/ml LoD TRP: < 1.2µg/ml

Range KYN: 100 - 10000ng/ml TRP: 2.5 - 250μg/ml

Reactivity Reacts with all species

References Citations in literature

www.immusmol.com Page 1



INFORMATIONS

Product overview	
Product name	Kynurenine/Tryptophan ratio ELISA pack
Description	Two enzyme immunoassays (ELISA) allowing the quantitative determination of L-Kynurenine to L-Tryptophan ratio in urine, plasma and serum samples. For research use only
Labels	RUO
Format	2 x 96-well plate
Samples	Plasma, serum, cell culture supernatant, (Urine)
Minimum sample volume	20μL
Reactivity	Reacts with all species
Standard range	KYN: 0/100 – 10000ng/ml TRP: 2.5 – 250μg/ml
Sensitivity	LoD KYN: < 47.5ng/ml LoD TRP: < 1.2μg/ml
Specificity	No significant cross-reactivity was observed with L-Tryptophan and L-Kynurenine analogs. See product pages for <u>L-Kynurenine ELISA</u> and <u>L-Tryptophan ELISA</u>
Storage	Store at 2-8°C for to 6 months

www.immusmol.com Page 2

Datasheets



Product Data Sneet ISE-2227R-F	Millusmo

<u>Instructions for use - TRP kit</u>, <u>Instructions for use -KYN kit</u>

The pack for in-vitro-diagnostic (IVD) use can be ordered with the catalog no. ISE-2227

Page 3 www.immusmol.com




PROTOCOLS

Sample collection & storage	Plasma/Serum: EDTA-, Heparin- or Citrate- samples stored at 2-8°C for up to 48h or -20°C for longer period (up to 6 months)
Sample preparation	KYN: Sample acylation (90 min) TRP: Sample precipitation (15 min) and derivatization (2h)
ELISA	Antisera overnight incubation, revelation and read steps (1h)
Detailed protocol	Instructions for use – TRP kit, Instructions for use – KYN kit

REFERENCES

Product citation

Product pictures



Kynurenine - Tryptophan ELISA standard curves

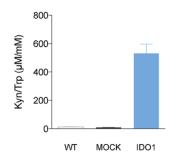
Examples of standard curves obtained with the Kynurenine and Tryptophan ELISA kits. In these competitive ELISA, optical density is invertly correlated with Kynurenine/Tryptophan levels. Only serves as example - do not use for calculation.



Kynurenine / Tryptophan ratio ELISA pack

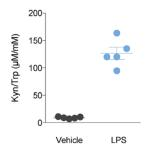
www.immusmol.com Page 4





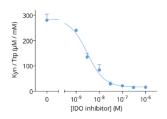
L-Kynurenine/ L-Tryptophan ratio ELISA in CT26 tumor cell lines

Murine CT26 colorectal cancer cell line was modified to stably express indoleamine 2,3 dioxygenase (IDO1). Its empty-vector counterpart cell-line (Mock) was used as a negative control for the transfection, while WT was the parental CT26 cell line. These different cell lines were cultured in 24-well plates for 48 hours. Kynurenine and Tryptophan were then measured with dedicated ELISA kits and KTR ratio.



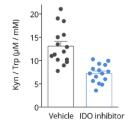
Kynurenine/Tryptophan ratio ELISA in LPS-treated mice

C57BL/6 mice were exposed to 10mg/kg of LPS or with PBS for 24 hours. Mice (n=5/experimental group) were bleeded at the tail vein using EDTA-Monovette®. Kynurenine and Tryptophan were quantified using ELISA kits. As an inducer of inflammatory response, LPS triggered a significant increase in plasmatic KTR level.



Kynurenine / Tryptophan in cell culture supernatants

Mature human dendritic cells (mDCS) were cultured together with HLA-mismatched CD4+ T cells (mixed lymphocyte reaction context) and exposed for 72 hours with increasing concentrations of a reference IDO1 inhibitor. Supernatants were then collected for kynurenine and tryptophan content measurement by mean of ELISA (ISE-2227 Kynurenine/tryptophan ELISA pack). Kynurenine content (through KTR) is dose-dependently decreased by IDO inhibition.



Kynurenine/Tryptophan ratio ELISA in IDOi-treated mice

Plasma samples were collected from MCA205 tumor-bearing mice treated with either vehicle or IDO inhibitor (GDC-0919) and determination of kynurenine to tryptophan ratio (KTR)

www.immusmol.com Page 5





Kynurenine / Tryptophan ratio ELISA pack

Contact information

Immusmol 229 Cours de l'Argonne 33 000 Bordeaux - France Tel: +33 (0) 5 6431 1170

www.immusmol.com

To order, review, ask for technical support, visit product page at:

https://www.immusmol.com/?post_type=product&p=874

www.immusmol.com Page 6